



ASRAS CO.,LTD. 1694, 1694/1 Prachasongkhro Road, Dindaeng, Dindaeng, Bangkok 10400 Tel. 02-692-3980, Fax. 02-692-3978 E-mail: sales@asras.com

www.asras.com; www.asras.co.th



C.A 8331 - C.A 8333 - C.A 8336 - C.A 8436

Power and Energy quality Analysers



The experience of the Qualistar, ensuring high performance

- 5 voltage inputs & 4 current inputs
- 10-minute Inrush mode
- Calculation of distorting power
- IP67: all-terrain model available

- of an electrical installation.
- All the power measurements needed to make an energy efficiency diagnosis
- Capture and record all the parameters, transients, alarms and wave forms simultaneously.
- Proven simplicity of use.

True In Rush


















Designed for inspection and maintenance teams in industrial or administrative buildings, the Qualistar can provide a snapshot of the main electrical network quality characteristics. Easy to handle and precise, these instruments also offer a large number of calculated values and several processing functions.





- Real-time display of wave forms (4 voltages and 4 currents)
- ► Half-period RMS measurements of voltages and currents
- Intuitive use
- Automatic recognition of the different types of current sensors
- Measurement on any type of installation: three-phase, Aron, etc.
- Integration of all the DC components
- Measurement, calculation and display of harmonics up to the 50th order,
- Display of phasor diagram
- Measurement of P, N, Q₁, S and D power values (total and per phase)
- Energy measurement (total and per phase)
- Calculation of the K Factor & FHL
- Calculation of distorting voltages and currents

- Calculation of the cos φ displacement power factor (DPF) and the power factor (PF)
- Inrush over up to 10 minutes
- Capture of hundreds of transients lasting several tens of μs
- Calculation of Pst & Plt flicker values
- Unbalance calculation (current and voltage)
- Monitoring of the electrical network with setting of alarms
- ► IEC 61000-4-30 Class B
- Automatic parameter settings for EN 50160 reports
- ► Back-up and recording of screenshots (image and data)
- Recording and export on PC
- Software for data recovery and real-time communication with a PC

Functions

Connections

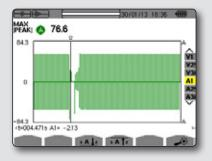
The Qualistar models are ideal for applications on all types of electrical networks, from the simplest to the most complex:

- Single-phase, split-phase and three-phase with or without neutral
- All types of 2, 3, 4 and 5-wire electrical networks
- 2-wattmeters method
- ARON
- 2 ½ elements...



Longer Inrush... over 10 minutes!

The Inrush current corresponds to the maximum input current drawn by an electrical device when it is powered up. This measurement helps to size the electrical installation correctly.





The Inrush is measured over a period of 10 minutes. Once you have chosen the acquisition mode (RMS or peak), the Qualistar captures everything.





Short or long-term flicker

The flicker (as defined by the IEC/EN standard) characterizes voltage variations which cause lighting fluctuations, for example.

According to the applicable standards, the Flicker level is expressed by two parameters:

• Pst (short-term flicker)

Calculation of the Pst, which is used to assess the flicker level, is based on statistical processing of the voltage signal sampled. It is measured over a period of 10 minutes

• Plt (long-term flicker)

This is a multiple of the Pst. It is measured over a period of 2 hours.



Power and energy quality analysers

Energy values, including **Tonnes Oil Equivalent**

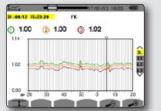
The Qualistar models measure energy. This mode displays all the values relating to power and energy.

- "Start" and "Stop" keys to activate and deactivate summing of the energy values.
- A new feature is the wide variety of units available: kW, Joule, nuclear toe, non-nuclear toe, BTU, etc



Calculation of K factor for transformers





The harmonic currents flowing in a network lead to increased losses in the windings. This results in heating of the transformer and reduces the life span of the instruments connected.


- compliance with the NF EN 50464-3 standard for calculating K to determine transformer's derating.
- the FHL and European K factor parameters are recorded and measured simultaneously.



Harmonics

All the useful parameters are measured: global THD and per phase on U, I, V and VA, phase offset of harmonics. Some models offer a VA harmonics function and an "expert mode".







New: the harmonics measurement function is more comprehensive:

- calculation of the harmonics in %f and %r
- decomposition of the harmonics on the neutral conductor
- calculation of the distorting voltages and currents

Distorting power

New!

Breakdown of the reactive power values, with the concept of non-active power (N), distorting power (D) and reactive power (Q_1) .

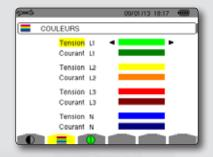
- The deforming power (D) for sizing the anti-harmonic filters.
- The reactive power (Q₁) linked to the phase shift of the fundamental for sizing the capacitor bank for power phase correction.
- The total reactive power (N) of the installation.

Configuration

- Users enter the instrument's general parameters directly (date and time, display contrast, colour, etc.).
- ► The menus, help screens and pop-ups are translated into all the languages.
- ► They select the type of network to which the Qualistar is connected.
- ► They configure the measurement and recording parameters.



Display





Ratios and sensors

When they are connected, the current sensors are recognized automatically by the Qualistar.

By configuring the ratios, it is possible to obtain **direct readings of the measurements** on the transformer primary.




Practical advantages

Accessible on the front panel of the Qualistar, screenshots can be produced simply by pressing a key. The Help function is available at every stage.



If you have any hesitations, the **Help** key clearly explains the functions applicable to the screen display.



Screenshot

When this key is pressed, the instrument takes a screenshot. The screen displayed is then saved automatically with time/date-stamping.



Power and energy quality analysers

Display

View the characteristics of a network instantaneously

OBSERVATION



Graphics ()







The Qualistar models allow you to view all the inputs simultaneously. The measurements are displayed as waveforms; values or Fresnel diagrams.

223.2 View all the channels simultaneously! vz 221.9 vs 222.8 v ① 231.6 v ② 231.6 v ③ 234.4 v 🔞 15.3 v Φ ± +120° Φ₂₉ +119° Φ₂₁ +120° 0 1283 1237 8629 832.0 rb= 6.9ms V1= +262 887.6 RMS THD CF I IIII 783.0 +1260 +1202 +1275 + 87.5 A -1268 -1204 -1285 RMS THD CF I IIII 4.9

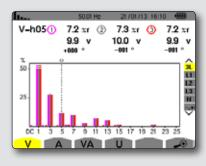
DIAGNOSTICS

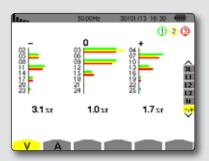
Harmonics mode

Global THD and per phase on U, I, V and VA in % and RMS value, phase offset of harmonics. They offer the expert mode for the Harmonics function. These two instruments can be used to analyse the influence of the harmonics on heating of the neutral or on rotating machines.

GLOBAL THD ()







W Power/Energy mode

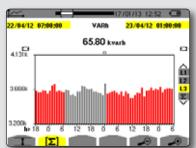
This mode displays all the values concerning power and energy. The "start" and "stop" keys can be used to activate and deactivate totalizing of the energies.

POWER MEASUREMENT





INTEGRATION OF POWER / ENERGY OVER A PERIOD OF TIME (**)





Monitor everything,

Configuration •




Recording mode

- More than 450 recordable values with all the required parameters and graphic display.
- Programmable recording period and storage rate.

New! Quick start-up:

- Immediate start of recording
- Automatic indication of Min/Max values
- Auto-completion of measurement campaign names







Alarms mode

- Up to 40 alarms can be set simultaneously!
- Threshold overruns to be monitored can be configured during set-up.
- For each alarm threshold overrun, a time/date-stamped recording of the event is made with the duration and the extreme values.
- Possibility of modifying the end dates for programmed alarms.

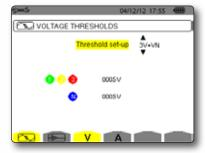






Transients mode

- Capture of events on the voltage and current with triggering according to thresholds.
- Capture of hundreds of transients.
- Display of events as short as a few tens of μs.

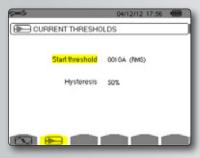






Inrush & TrueInrush

- Monitoring of the Inrush current for a load when it is powered up.
- Records the currents, voltages and frequency.
- For correct sizing of electrical installations.
- To view source switching faults.





Power and energy quality analysers

with more parameters

Acquisition in progress •

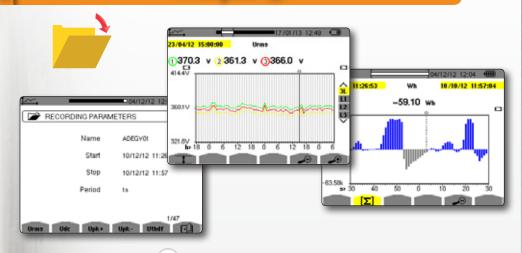
Analysis 🔻



During acquisition:

- Operation of several modes in parallel,
- Possibility of viewing the data during a campaign.

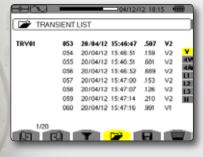
Users can view all the parameters, so they can be checked at any time.

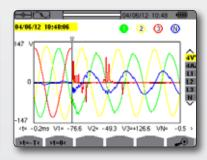


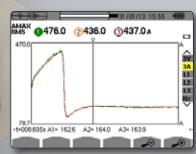


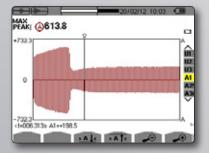












Special all-terrain C.A 8436

A rugged, waterproof C.A 8436,

the special Qualistar+ for all conditions and all seasons!





- Indoor and outdoor use, including in the rain
- 5 voltage inputs, 4 current inputs
- Continuous, simultaneous recording of all the parameters
- Monitoring with alarms
- All installation types



Specific caps have been developed to ensure maximum waterproofing

for the C.A 8436 analyser.

Specific accessories for this model:

mains lead, MiniFlex® sets of voltage leads
MiniFlex® and AmpFlex® clamps.

For less restricted working, the C.A 8436 is self-powered by the phase, from 100 V to 1,000 V, AC or DC.

The rugged site case is ideal for industrial use in factories, production workshops, etc. It is so rugged that it can even withstand projections of solids or liquids.

ACCESSORIES

Essailec plug for all the Qualistar models

A cable with an ESSAILEC plug can be used for testing without disturbances or interruptions in the power supply circuit on meters and the protective relays installed in the secondary circuits of the current or voltage transformers. The main advantage is quick and simple measurement with maximum user safety.



Reeling Box

This practical magnetized winder equipped with the MultiFix system allows you to adjust the length of your cables. It can be opened so that users can install banana-type leads for voltage measurements or MiniFlex® MA193-250 flexible sensors for current measurements. It also provides a simple means of stowing your cables.

PA31ER adapter

This enables self-powering of the Qualistar+ via the phase from 100 V to 1,000 V, AC or DC. It is connected directly to the voltage inputs and is:

- IP53
- IEC 61010 CAT III 1,000 V / CAT IV 600 V.



Accessories and software

ACCESSORIES







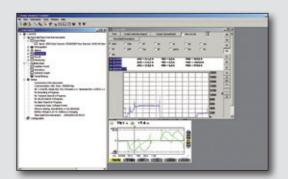




Model	MN93	MN 93A	MA193-250	MA196-350 MA193-350	PAC93	A196-610 A193-450	A193-800	C193	E3N	J93
Measurement range	500 mA to 200 Aac	0.005 AAC to 100 AAC	100 mA to 10 kAac	100 mA to 10 kAac	1 A to 1,000 AAC 1 A to 1,300 ADC	100 mA to 10 kAac	100 mA to 10 kAac	1 A to 1,000 AAC	50 mA to 10 Aac/dc 100 mA to 100 Aac/dc	50 A to 3,500 Aac 50 A to 5,000 Aac
Clamping Ø / length	20 mm	20 mm	Ø 70 mm / 250 mm	Ø 100 mm / 350 mm	1 x Ø 39 mm 2 x Ø 25 mm	Ø 190 mm / 610 mm Ø 140 mm / 450 mm	Ø 250 mm / 800 mm	52 mm	11.8 mm	72 mm
IEC 61010			1,000 V 600 V	Cat III / Cat IV	600 V CAT III / 300 V CAT IV	1,000 V CAT III / 600 V CAT IV		600 V CAT IV	600 V CAT III / 300 V CAT IV	600 V CAT III / 1,000 V CAT IV

SOFTWARE

The measurements made with the Qualistar can be processed using two software products; Power Analyzer Transfer delivered as standard and ${\bf DataView}^*$ available as an option.



Power Analyzer Transfer

- ▶ Configuration of the instrument: setup, recording, alarms
- ► Real-time display
- ▶ Processing of the recorded data and the alarms
- ► Transfer of screenshots and transients
- ▶ Data export into Excel spreadsheets
- ▶ Data export in graphic form in Windows™




DataView[®]

The simple-to-use **DataView** software automatically recognizes the instrument connected to the PC and opens the corresponding menu. Users have direct access to:

- ▶ database management
- ► EN 50160 report management

DataView is compatible with other Chauvin Arnoux® products: Qualistar+ power analysers, C.A 8220 & C.A 8230 power analysers, F400 and F600 multimeter clamps, and other measuring instruments.

Minimum operating system requirements: Windows® 7, 8 and 10.



EN 50160

The EN 50160 European standard regulates the quality of the voltage distributed by electricity suppliers. To define the quality of the voltage, a measurement campaign must be carried out over a 7-day period with an IEC 61000-4-30 instrument.

The measurements correspond to the different types of disturbances liable to affect the voltage:

voltage drops, outages, overvoltages, slow voltage variations, network frequency variations, voltage unbalance, harmonics, rapid voltage variations, flicker.

Once these measurements have been taken, the recorded data are analysed.

The PAT software automatically configures the instrument in compliance with the standard.

The Dataview® software can be used to generate the report automatically in compliance with the EN50160 standard.

Technical specific	cations	C.A 8331	C.A 8333	C.A 8336	C.A 8436		
Number of channels		3U / 4I 4U			l / 4l		
Number of inputs		4V / 3I 5V / 4I					
Voltage (TRMS AC+DC)		2 V to 1,000 V					
	Voltage ratio	up to 500 kV					
Current (TRMS AC+DC)	MN clamps	MN93: 500 mA to 200 Aac; MN93A: 0.005 Aac to 100 Aac					
	C193 clamp		1 A to 1,	000 Aac			
	AmpFlex® or MiniFlex® clamps	100 mA to 10,000 Aac					
	PAC93 clamp	1 A to 1,300 Aac/bc					
	E3N clamp	50 mA to 100 Aac/dc					
	J93	50 A to 3,500 Aac / 5,000 Adc					
	Current ratio	up to 60 kA					
Frequency		40 Hz to 69 Hz					
Power values		W, VA, var, VAD, PF, DPF, cos φ, tan φ					
Energy values		Wh, varh, VAh, VADh					
Harmonics		yes					
	THD	yes, orders 0 to 50, phase					
	Expert mode	- yes					
Transients		-	50	210			
Flicker	licker Pst		yes				
	Plt	-	-		'es		
Inrush mode		-	yes on 4 periods	yes > 1	O minutes		
Unbalance yes			ує	25			
Recording	Min/Max	yes					
of a selection of	f parameters at the max. sampling rate	4 hours to 2 weeks	A few days to several weeks		several years		
Alarms		-	4,000 of 10 different types	10,000 of 40	different types		
Peak		yes					
Vectorial representation		automatic					
Display		Colour ¼ VGA TFT screen, 320 x 240, diagonal 148 mm					
Capture of screens and cu	urves	12 50					
Electrical safety			IEC 61010 1,000 V C	AT III / 600 V CAT IV			
Protection		IP53 / IK08 IP67					
Languages		more than 27					
Communication interface	1	USB					
Battery life		up to 13 hours					
Power supply		9.6 V NiMH rechargeable battery or external mains charger 240 x 180 x 55 mm 270 x 250 x 180					
Dimensions			270 x 250 x 180 m				
Weight			1.9 kg		3.7 kg		

STATE AT DELIVERY FOR THE C.A 8336, C.A 8333 AND C.A 8331

Models without sensors

One Qualistar+ analyser delivered with a bag for accessories, 5 x 4 mm banana voltage leads 3 m long, 5 crocodile clips, a set of 12-colour inserts/rings for identifying the leads and inputs, a scratch-proof screen-protection film (mounted), a USB cable, a mains power cable, a mains power pack, a safety datasheet, a multi-language operating manual CD and a PC data retrieval software CD (Power Analyser Transfer).

STATE AT DELIVERY FOR THE C.A 8436

Models without sensors: delivered with bag no. 21, USB cable, IP67 mains power cable, 5 x 3 m black IP67 BB196 banana leads, 5 lockable crocodile clips, 12-colour identification kit for the leads and inputs, scratchproof screen-protection film (mounted), safety datasheet, CD containing the multi-language operating manual and CD PC data retrieval software and CD containing PC data retrieval software (Power Analyzer Transfer).

C.A 8336 alone	P01160591
C.A 8333 alone	P01160541
C.A 8331 alone	P01160511

References for ordering

<i>F</i>	accessories a
MN93 clamp	P01120425B
MN93A clamp	
MiniFlex® MA193, 250 mm	
MiniFlex® MA193, 350 mm	
MiniFlex® MA196, 350 mm IP67	P01120568
PAC93 clamp	P01120079B
AmpFlex® A193 450 mm clamp	P01120526B
AmpFlex® A193 800 mm clamp	
AmpFlex® A196, 610 mm IP67 cla	amp P01120554
C193 clamp	P01120323B
E3N clamp	P01120043A
E3N Adapter	P01102081
E3N mains power pack	
J93 clamp	P01120110
Battery pack	P01296024
ESSAILEC casing	
Reeling Box	
PA31ER mains adapter	P01102150

and re	placement parts				
Qualist	ar screen film	P01102059			
Set of i	id. rings/inserts	P01102080			
Set of	caps (C.A 8436)	P01102117			
Set of !	5 x 3 m IP67 (BB196) banana leads	P01295479			
Carryin	ng bag no. 21	P01298055			
Carryin	ng bag no. 22	P01298056			
C.A 843	36 Banana mains cable	P01295496			
USB-A	USB-B lead	P01295293			
5 A box	x	P01101959			
Mains	power pack (C.A 8331-33-35-36)	P01102057			
` IP67 m	ains lead (C.A 8436)	P01295477			
Datavi	ew® Software	P01102095			
Lockab	le crocodile clips (x 5)	P01102099			
Kit containing 5 banana leads, 5 crocodile clips and					
1 set of	f coloured rings	P01295483			
Kit containing 4 banana leads, 4 crocodile clips and					
1 set of	f coloured rings	P01295476			



FRANCE Chauvin Arnoux

190, rue Championnet 75876 PARIS Cedex 18 Tel: +33 1 44 85 44 38 Fax: +33 1 46 27 95 59 export@chauvin-arnoux.fr

UNITED KINGDOM Chauvin Arnoux LTD

Chauvin Arnoux LTD

Unit 1 Nelson Ct, Flagship Sq, Shaw Cross Business Pk
Dewsbury, West Yorkshire - WF12 7TH
Tel: +44 1924 460 494
Fax: +44 1924 455 328
info@chauvin-arnoux.co.uk
www.chauvin-arnoux.co.uk

MIDDLE EAST
Chauvin Arnoux Middle East
P.O. BOX 60-154
1241 2020 JAL EL DIB - LEBANON
Tel: +961 1 890 425
Fax: +961 1 890 424
camie@chauvin-arnoux.com

www.chauvin-arnoux.com

For assistance and ordering



ASRAS CO.,LTD. 1694, 1694/1 Prachasongkhro Road, Dindaeng, Dindaeng, Bangkok 10400 Tel. 02-692-3980, Fax 02-692-3978 E-mail: sales@asras.com

www.asras.com; www.asras.co.th